# Bourdon Tube Pressure Gauge Oxygen Duty

An impressive technical specification and wide range of standard features make the SUPASAFE the obvious choice for a wide range of process and engineering applications.

Primarily designed for the harshest of offshore Oil & Gas environments. SUPASAFE provides a very cost effective solution to the process industry and therefore is the ideal 'standard' choice for companies looking to benefit from a stock and range rationalisation.

Meeting all the current National and International specifications and regulatory standards including EN 837, PED etc. SUPASAFE with its inherently safety pattern construction incorporates many features as standard that are designed to provide full protection to the instrument and the operator.

Size 100 mm (4") & 150mm (6")

Mounting Direct, Surface and Flush

#### Case & Bezel

Rugged one-piece full Safety Pattern case to S3 standard with a solid baffle partition wall and full blow out back manufactured in 1.6mm thick, 316L stainless steel.

#### Scale Ranges

0 to 600 mbar to 0 to 1400 bar Pressure Equivalent units of pressure / vacuum available Single and dual scales are available

#### Pressure Element

≤80 Bar – Monel Bourdon Tube ≥81 Bar - Monel Coil

#### Overload

Units withstands overload pressure up to 130% of FSD Overload & vacuum stops are fitted on the movement Option: Mechanical overload clamps fitted internally to enable units to withstand up to 3x the max scale reading

## Pressure Connection in 316 Stainless Steel

3/8", 1/2" BSP 1/2" NPT Other connections available

## Accuracy Class

CL:1 1.0% of FSD as defined in EN837-1 Option: 0.5% of FSD as defined in EN837-1

## Temperature

Operating: -20 to +90 °C Storage: -40 up to +100 °C Options: for lower or higher operating temperatures

## Temperature Effect

Variation in indication caused by temperature shall not exceed  $\pm 0.04 \text{ x} (t2 - t1)\%$  of the span where: t1 is the reference ambient temperature in degrees Celsius t2 is the ambient temperature in degrees Celsius

## Dial

White Anodised Aluminium marked in black finish Single or dual scale

#### Pointer

Stainless Steel coloured black Options: Micrometer adjustable pointer

#### Movement

316L Stainless Steel Construction Option : Viscous Damped movement to overcome the effects of minor pressure pulsations

#### Window

3mm Laminated Safety Glass (Standard) Option: Acrylic Plastic Window

## **Environmental Rating**

IP68 as defined in EN 60 529

#### Traceability

All instruments are individually calibrated and have an unique Serial Number printed on the dial. A Certificate of conformity traceable to National Standards is supplied free of charge.

#### **Certification Available**

BS EN 10204 3.1B Material Certification Point by point Certificate

## Safety

All units are manufactured to comply with EN 837-1 and other regulatory standards including P.E.D.

#### Installation Instrucitons

Refer to EN 837-2



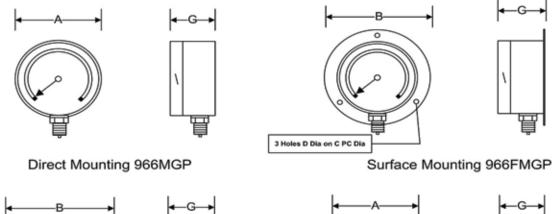
Authorised Australian distributor for

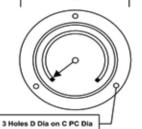


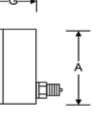
## Model 966MGP



## Dimensions









Flush Mounting 11/966MGP

#### Direct Mounting Rear 966MGP-DR

| Model No                     | А     | В     | С     | D   | G    | Weight |
|------------------------------|-------|-------|-------|-----|------|--------|
| 100mm 966 (Dry Case)         | 105mm | 131mm | 117mm | 6mm | 52mm | 0.7kg  |
| 100mm 966 (Glycerine Filled) | 105mm | 131mm | 117mm | 6mm | 52mm | 1.1kg  |
| 150mm 966 (Dry Case)         | 162mm | 183mm | 168mm | 6mm | 53mm | 1.34kg |
| 150mm 966 (Glycerine Filled) | 162mm | 183mm | 168mm | 6mm | 53mm | 2.30kg |

#### Options

- Case : Glycerine Filled
- Mounting : Flush mounting clamp fixing available
- Element : 316L Stainless Steel or Phosphor Bronze
- Accuracy: 0.5% of FSD as defined in EN837-1
- Window : Acrylic Plastic Window
- Pointer : Micrometer adjustable Model 270

## Accessories

For high temperature applications such as steam, see our range of syphons and adaptors. - See separate Datasheet.

We can supply Needle, Ball or 2 Valve manifolds for the Model 950GP refer to datasheet

The manifolds in addition to allowing the instrument to operate normally allows the following: -

- a). Checking of gauge zero at line pressure.
- b). Complete isolation of the instrument.
- c). De-pressurisation of the instrument or controlled purging.
- d). Damping of pressure pulsations and surges.
- e). Inline calibration, allows in situation calibration

Specifications and dimensions in this leaflet, are subject to change without prior notice.

Authorised Australian distributor for



